





How to test yourself for Covid-19

- ✓ You can get a free kit to test if you may have the Coronavirus The test is sometimes called a 'Lateral Flow Test' or a 'Rapid Antigen Test'. The kits have 7 tests in them.
- ✓ Read all the instructions in this booklet first to make sure you can understand them and have all the things you will need
- ✓ Follow the instructions step-by-step You may want someone to help you



New rules for self-isolating from 16 August See page 8



How to get your free test kit See page 10



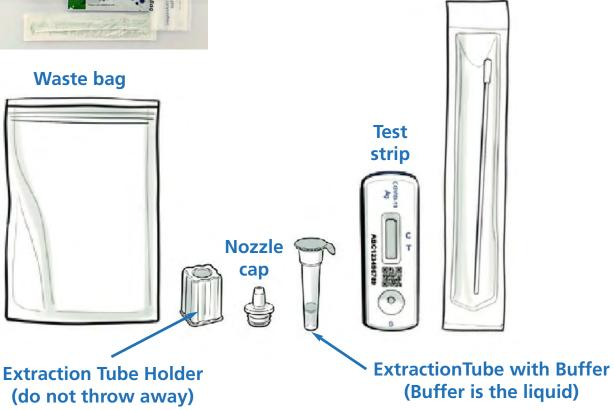
What is in the kit

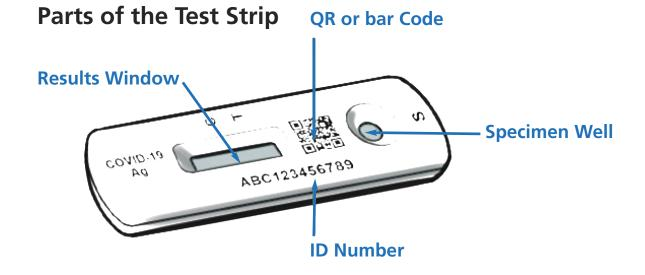


There are 7 tests in a box. The kit and the way you use it is a bit different to the old kits which came in a blue box.

Swab

The new tests just use nasal swabs.





1 Step by step Get ready to do your test



Blow your nose

Wash or sanitise your hands

Have a clean, dry surface such as a table to put everything on



Pull of the lid of the Extraction Tube

Be careful not to spill any of the buffer liquid inside



Put the Extraction Tube into the Holder



Take the Swab out of its bag

Do not take it out until you are ready to use it

Do not touch the soft part

2 Step by step Take your swab sample



You only need to swab your nose You do not need to swab your mouth any more.

Take out any nose piercings or jewellery



Slowly push the soft part of the Swab about 2¹/₂ cm up one nostril

Do not touch any part of your face



Do not press too hard, but make sure the swab is touching the inside of your nostril



Roll the Swab around inside your nose 5 times

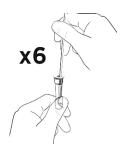
Using the same Swab do the same with your other nostril



If you have a nosebleed STOP!
The swab cannot be tested


If your nose keeps bleeding see your GP

3 Step by step Process your test



Firmly push the soft tip of Swab into the Extraction Tube so it is in the Buffer liquid

Roll it around at least 6 times



Put the Extraction Tube in the Holder

Leave for 1 minute

After 1 minute take the Swab out and put it in the plastic waste bag



Put the Nozzle Cap on the Extraction Tube

Put the Extraction Tube back in the Holder



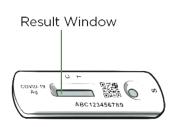
Take the Test Strip out of the wrapper

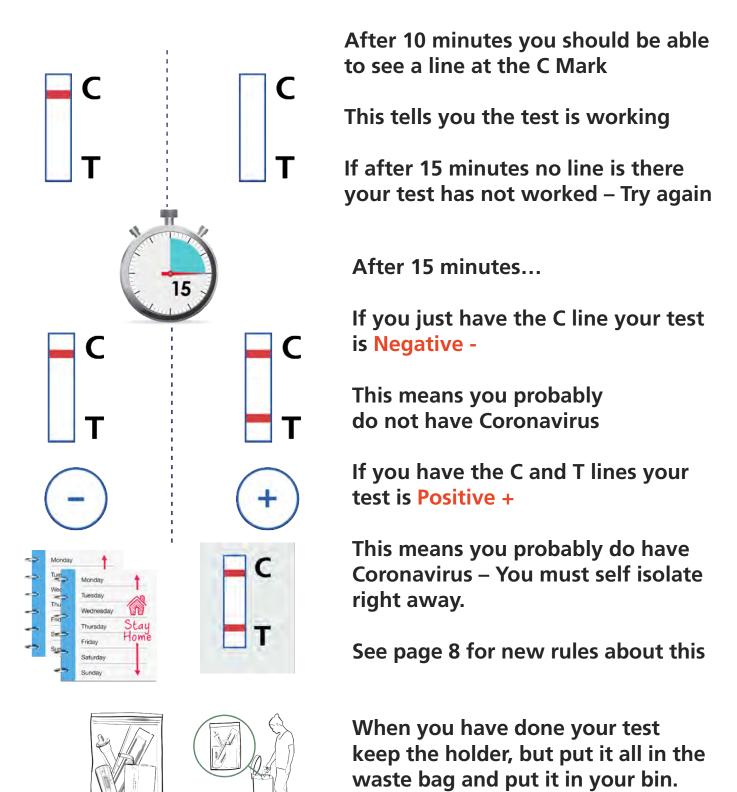
Squeeze 4 drops of liquid from the extraction tube onto Specimen Well (marked S on the tester)

Set a timer or check the clock Wait 15 minutes for the result

Do not move it while you are waiting

4 Step by step Reading your test result





Now you must report your results to the NHS

5 Step by step Report your test result



Whatever result you get, if it is positive, negative, or if your test did not show any result, you should tell the NHS

This will help them know how Coronavirus is spreading and help them to save lives.

To report it, you will need the number on the Test Strip



You can do this by:

Online

www.gov.uk/report-covid19-result



Telephone 119

This is free. Lines are open from 7am to 11pm If your test was positive they will tell you what to do next



QR Code

If you have a smart phone and the NHS Covid App, you can scan the QR code on the Test Strip



If you test positive you and any people who live in your house must stay at home and not mix with other people.

There are new rules from 16 August 2021

Changes to the rules about self-isolating



From 16 August 2021...



if you are over 18 years old and are fully vaccinated (this means you have had both doses of the vaccine at least 14 days ago)...



You DO NOT have to self-isolate if you are told you have been in close contact with someone who has tested positive for Covid.



You should get a PCR Test to see if you have Covid as soon as you can.



PCR Tests are different to the Lateral Flow Tests you may do yourself at home.
The swab has to be checked in a lab.



If the test is positive (which means you have Covid) the Law says you MUST self-isolate.

The rules have not changed if...

The rules have NOT changed for people over 18 years old who:

- Have not been vaccinated
- Have only had 1 of the 2 vaccinations
- Have had both vaccinations less than 14 days ago (so the vaccine will not have had time to build up protection).





If this is you, the Law says you MUST self-isolate if you have been in contact with someone who has tested positive for Covid.



You should get a PCR Test to see if you have Covid as soon as you can.



Even if the result is negative, you must still self-isolate.

How to get a Lateral Flow Test Kit

Online

To get a free Test kit sent to you go to: www.nhs.uk/coronavirus



Click on Get Tested for Covid-19 button. Tick the box that says your local authority has asked you to take a test.

Or to find out where you can collect a free test kit from somewhere close to you go to: https://maps.test-and-trace.nhs.uk/



Phone

Phone 119 – tell the NHS staff that your local authority has asked you to take a test.